

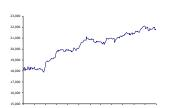
Spinnaker

Need more information? Contact your State One advisor on 1300 651 898 or advice@stateone.com.au

Perth, Sydney ABN 95 092 989 083 | AFSL 247 100 Participant of ASX, Chi-X Australia, SSX & NSX

12-month XJO chart

12-month Dow Jones chart



State One Research Products

Spinnaker	Free
	Weekly
Market	Free
Opener	Daily

For more research visit:

www.stateone.com.au/research

State One Stockbroking Ltd

Head Office Level 14, 172 St George's Terrace Perth WA 6000 Tel: +61 (8) 9288 3388 or 1300 651 898 Email: advice@stateone.com.au Web: www.stateone.com.au Sunday, 7 August 2022

Please see disclaimer at end of this document

Global Wrap – 7 August 2022

World Markets	7/08/2022	31/07/2022	Wkly Chg	Mthly Chg	Yearly Chg
ASX 200	7016	6945	1.0%	6.0%	26.6%
S&P 500	4145	4130	0.4%	9.0%	84.5%
FTSE 100	7440	7423	0.2%	4.0%	7.3%
DAX30	14050	13719	2.4%	3.6%	3.6%
Shanghai Composite	3227	3260	-1.0%	-1.7%	0.4%
Nikkei 225	28176	27993	0.7%	5.8%	50.1%
Hang Seng	20202	20157	0.2%	-2.9%	-11.6%
Currency					
AUD/USD	0.6914	0.6988	-1.1%	-1.1%	0.6%
Commodities					
Oil (\$/bbl)	89.0	98.6	-9.7%	-7.7%	67.0%
Gas (\$/gal)	8.1	8.2	-2.0%	24.2%	109.8%
Iron Ore (\$/t)	0.0	53.9	-100.0%	-100.0%	-100.0%
Copper (\$/t)	7831	7801	0.4%	7.8%	34.1%
Lead (\$/t)	2092	2023	3.4%	5.6%	-10.3%
Zinc (\$/t)	3355	3351	0.1%	9.6%	22.2%
Aluminium (\$/t)	2448	2452	-0.2%	4.5%	41.4%
Nickel (\$/t)	22170	22050	0.5%	2.2%	95.0%
Tin (\$/t)	24755	24405	1.4%	-0.6%	15.7%
Gold (\$/oz)	1791	1782	0.5%	3.3%	52.8%
Silver (\$/oz)	19.8	20.2	-1.8%	3.6%	16.1%
Platinum (\$/oz)	925	890	3.9%	10.4%	-1.4%
Wheat (\$/t)	775.750	811.750	-4.4%	-4.7%	90.0%

Source: Iress

Key points

- 1. US stocks close higher after jobs report
- 2. Aussie stocks and gold up

3. What to watch this coming week

Stocks wavered Friday in a volatile trading session after the July jobs report was much better than expected.

Investors therefore assessed what a strong labor market would mean for the Federal Reserve's rate tightening campaign.

The **Dow Jones Industrial Average** gained 76.65 points, or 0.23%, to end at 32,803.47.

The **S&P 500** shed 0.16% to end at 4,145.19 and the **Nasdaq Composite** lost 0.50% Friday, falling to 12,657.56.

Losses were offset by **bank stocks**, which rose on hopes that interest rate hikes will continue at a solid clip.

Energy stocks also gained, but technology companies slumped.

The **labor market** added 528,000 jobs in July, easily beating a Dow Jones estimate of a 258,000 increase. The **unemployment rate** ticked down to 3.5%, below the 3.6% estimate. **Wage growth** also rose more than estimated, up 0.5% for the month and 5.2% higher than a year ago, signalling that high inflation is likely still a problem.

The report thereby shows a labor market still running hot. That means the central bank may act more aggressively at its next meeting.

Policy makers now have another jobs report and two more consumer price index numbers to weigh before the central bank makes its next rate decision.

To individual stocks, **Warner Brothers Discovery**'s first earnings report as a merged entity captured attention when shares tumbled more than 16% Friday. On the horizon, **Disney**'s quarterly results, due on Wednesday, are also a major focal point for investors and analysts.

Shares of **Tesla** fell nearly 7% in intraday trading on Friday after the company's annual shareholder meeting, which took place on Thursday. Shareholders approved a 3-for-1 stock split, which would make shares more affordable. Tesla was the biggest laggard in the Nasdaq Composite in the afternoon.

The **second-quarter earnings season** is winding down with 87% S&P 500 companies having reported results. Among those firms, 75% reported a positive EPS surprise, according to FactSet.

Shares of **Global Blood Therapeutics** jumped nearly 10% Friday after the Wall Street Journal reported that **Pfizer** is in advanced talks to buy the company for roughly \$5 billion. The company makes a drug for sickle-cell disease which was approved in December. The stock was halted for trading due to the surge.

Shares of **Lyft** surged more than 14% Friday after the ride-hailing service posted better-than-expected earnings results Thursday. The company posted an unexpected quarterly profit, and saw ridership numbers jump back to levels not seen since before the pandemic.

In Asia markets on Friday appeared unfazed by China's drills around Taiwan, though Japan's Defense Minister Nobuo Kishi said Chinese missiles landed in Japan's exclusive economic zone and called the military drills a "serious problem".

The Nikkei 225 in Japan rose 0.87% to 28,175.87 and the Topix index gained 0.85% to 1,947.17.

Hong Kong's Hang Seng index was 0.15% higher in the final hour of trade.

Alibaba's Hong Kong shares dropped 2.42% after the company reported flat revenue growth, though fiscal first-quarter earnings beat expectations.

Mainland China markets were higher, led by tech stocks. The **Shanghai Composite** was up 1.19% at 3,227.03 and the **Shenzhen Component** gained 1.69% to 12,269.21.

European markets closed lower on Friday afternoon after a key U.S. jobs report showed unexpected strength in the labor market.

The pan-European **Stoxx 600** closed down by 0.8% provisionally, shortly after the release from the Bureau of Labor Statistics. Tech stocks fell 2.4% as most sectors and major bourses dipped into negative territory.

The **Bank of England** on Thursday hiked interest rates by 50 basis points while forecasting U.K. inflation to peak above 13% in October and the economy to enter a prolonged recession in the fourth quarter.

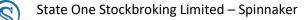
The **S&P/ASX 200** climbed 0.6%, or 40.7 points, to 7015.6 on Friday, lifting its weekly gain to 1%. It was the first time the benchmark has closed above the 7000 level since early June.

The **materials sector** firmed 1.9%, buoyed by a rally in gold stocks as the precious metal's price hit a one-month high; **Ramelius Resources** climbed 6.7% to \$1.11 and **Silver Lake Resources** rose 6.6% to \$1.54.

Gold traded near a one-month high – after jumping the most since March on Thursday – as US-China tensions and a deepening global slowdown buoyed demand for haven assets.

Energy stocks tumbled after the price of US oil dropped below \$US90 a barrel; **Beach Energy** dropped 2.8% to \$1.73 and **Ampol** fell 2.8% to \$32.29.

Core Lithium jumped 6.2% to \$1.28 after appointing a new CEO, while Block tumbled 6.2% \$118.30 after reporting its quarterly results this morning.



Upwards market movers were **Novonix** (11.1%), **Life360** (7.3%), **PointsBet** (6.6%), **Core Lithium** (6.2%) and **De Grey Mining** (5.6%).

Slipping into the red were **Block (**-5.4%), New Hope (-4.2%), **Whitehaven Coal** (-3.7%), **Ampol** (-3.5%) and **REA Group** (-3.4%).

The RBA cut its forecasts for household consumption growth on Friday, citing the cost of living pressures and falling house prices. Consumption growth is expected to slow next year and into 2024.

This coming week starts with the **Chinese trade balance**, followed by preliminary **US non-farm productivity** on Tuesday and **Chinese CPI** on Wednesday.

The key **US CPI** figure will be released on Wednesday local time, then the Melbourne Institute will announce its **Australian inflation expectations** on Thursday.

On Friday the **British GDP** reading will be out, as well as the closely watched preliminary **Michigan Consumer Sentiment Index**. Investors will also be watching Chinese-US tensions.

Sources: CNBC, AFR, FactSet, FXStreet

Tuesday August 09 2022		Actual	Previous	Consensus	Forecast			
08:30 AM	🛤 AU	Westpac Consumer Confidence Change AUG		-3%		1.4%		
08:30 AM	📰 AU	Westpac Consumer Confidence Index AUG		83.8		85	h.	Ļ
09:30 AM	📰 AU	NAB Business Confidence JUL		1		2	la.	Ļ
Wednesday	August 10	2022	Actual	Previous	Consensus	Forecast		
09:30 AM	📁 CN	Inflation Rate YoY JUL		2.5%		2.5%		Ļ
08:30 PM	💻 US	Core Inflation Rate YoY JUL		5.9%	6.1%	5.9%	h.	Ļ
08:30 PM	🔳 US	Inflation Rate YoY JUL		9.1%	8.7%	9.1%	$\mathbf{a}_{\mathbf{a}}$, Ļ
Thursday Au	gust 11 20	22	Actual	Previous	Consensus	Forecast		
08:30 PM	💻 US	PPI MoM JUL		1.1%	0.3%	0.4%	Lat	Ļ
Friday Augus	t 12 2022		Actual	Previous	Consensus	Forecast		
02:00 PM	👪 GB	GDP Growth Rate QoQ Prel Q2		0.8%	-0.2%	-0.2%	I	Ļ
02:00 PM	👪 GB	GDP Growth Rate YoY Prel Q2		8.7%	2.8%	2.8%	I	Ļ
02:00 PM	👪 GB	GDP MoM JUN		0.5%	-1.3%	-1.3%		Ļ
10:00 PM	🔳 US	Michigan Consumer Sentiment Prel AUG		51.5	52.2	51.3	h	Ļ

Economic Calendar 8/08/2022 – 12/08/2022

Economic Calendar 15/08/2022 – 19/08/2022

ious Consensus	s Forecast		
.6%	0.7%	1.1	<u>ب</u>
%		1 ₆ -1	Ť.
ious Consensus	s Forecast		
	-10K		
%	3.8%	1.11	.
.8		11 J	Ļ
%			.
1.55M			
6M		- II	Ļ
ious Consensus	s Forecast		
3.8B		- 19 -	Ļ
%		. 11	Ļ
0.1			
ious Consensus	s Forecast		
%		L	Ļ.
2M 4.85M		lin.	Ļ
ious Consensus	s Forecast		
	-38		
%		.111	Ļ.
%		170	Ļ

All Ords Top 10 Week Ending 5 August 2022

10 Be	st Performing Stocks Weekly (%)		10 Worst Performing Stocks Weekly (%)			
LKE	Lake Resources	14.8	UMG	United Malt Group	-13.6	
LTR	Liontown Resources	14.0	MP1	Megaport Limited	-12.5	
A2M	The A2 Milk Company	11.5	GNC	GrainCorp Limited	-10.0	
схо	Core Lithium	11.3	NHC	New Hope Corporation	-7.7	
PNI	Pinnacle Investment	10.9	ORI	Orica Limited	-7.6	
SBM	St Barbara Limited	10.7	CNI	Centuria Capital	-7.0	
BGA	Bega Cheese Ltd	10.1	SGR	The Star Ent Grp	-5.5	
EML	EML Payments Ltd	10.0	VEA	Viva Energy Group	-4.9	
	360 Life360 Inc.	10.0	STO	Santos Ltd	-4.8	
CTD	Corp Travel Limited	9.8	врт	Beach Energy Limited	-4.7	

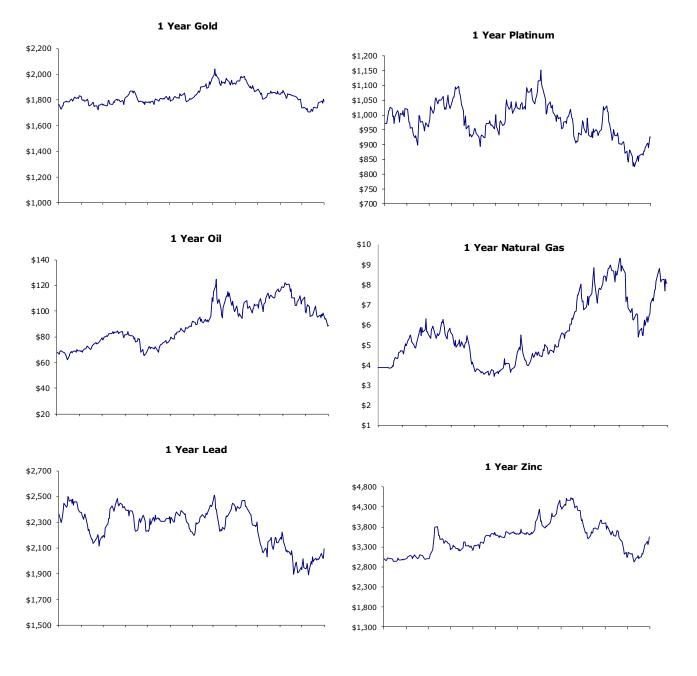
Source: IRESS

S & P Indices Week Ending 5 August 2022

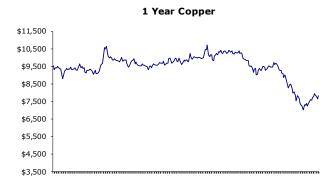
S&P Indices	7/08/2022	31/07/2022	Wkly Chg	Mthly Chg	Yearly Chg
S&P 200 Energy	9929	10239	-3.0%	3.4%	11.7%
S&P 200 Materials	15727	15590	0.9%	7.9%	58.9%
S&P 200 Industrials	6546	6472	1.1%	3.9%	28.3%
S&P 200 Consumer Disc.	2945	2900	1.6%	4.3%	40.7%
S&P 200 Consumer Staples	13701	13457	1.8%	3.3%	60.1%
S&P 200 Healthcare	43858	42637	2.9%	3.6%	127.5%
S&P 200 Financials	6356	6304	0.8%	6.6%	-0.2%
S&P 200 Info Technology	1592	1542	3.2%	13.2%	104.7%
S&P 200 Telecommunicatic	1474	1429	3.1%	5.9%	-16.0%
S&P 200 Utilities	7990	7827	2.1%	5.6%	6.0%
S&P 200 Property Trusts	1458	1471	-0.8%	5.1%	8.7%
S&P 200 Financials ex PT	7089	7031	0.8%	6.6%	-0.2%

Source: IRESS



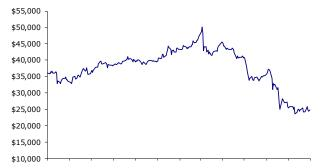


(S

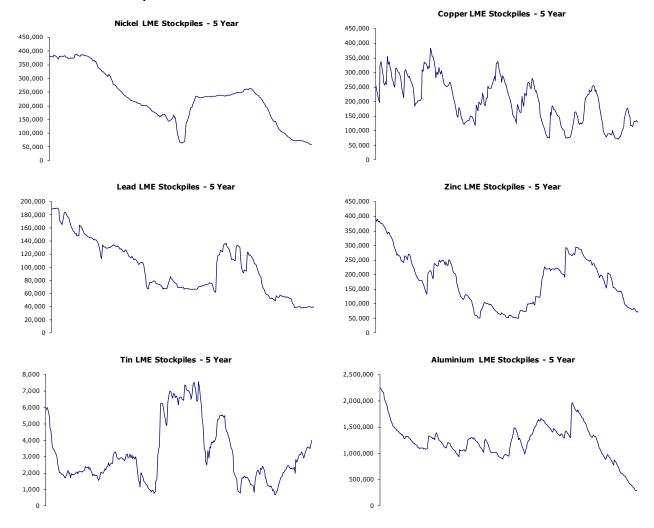








5 Year Metals Stockpiles





Ric Heydon Equities & Derivatives Advisor Phone: +61 8 9288 3307 rheydon@stateone.com.au

Graeme Johnson Equities & Derivatives Advisor Phone: +61 8 9288 3316 gjohnson@stateone.com.au Mark Sullivan Institutional Dealer Phone: +61 2 9024 9134 msullivan@stateone.com.au

Yitz Barber Equities Advisor Phone: +61 2 9024 9124 ybarber@stateone.com.au Thomas Tan Equities Advisor Phone: +61 2 9024 9131 ttan@stateone.com.au

Tammie Wong Equities Advisor Phone: +61 2 9024 9133 twong@stateone.com.au Morris Levitzke Equities Advisor Phone: +61 8 9288 3315 mlevitzke@stateone.com.au

David Zhang Equities Advisor Phone: +61 2 9024 9130 dzang@stateone.com.au

General Advice Warning

The contents of this document have been prepared by State One Stockbroking Ltd (ABN 95 092 989 083, Australian Financial Services License ("AFSL") 247100) without taking account of your objectives, financial situation or needs. To the extent that any of the content constitutes advice, it is general advice. You should, before taking any action to acquire or deal in, or follow a recommendation (if any) in respect of any of the financial products or information mentioned in this document, consult your own investment advisor to consider whether that is appropriate having regard to your own objectives, financial situation and needs.

Whilst State One Stockbroking Ltd believe the data and content contained in this document is based on information which is believed to be reliable, its accuracy and completeness are not guaranteed and no warranty of accuracy or reliability is given or implied and no responsibility for any loss or damage arising in any way for any representation, act or omission is accepted by State One Stockbroking Ltd or any of their officers, agents or employees. Some material is copyright and published under licence from ASX Operations Pty Limited ACN 004 523 782 ("ASXO").

If applicable, you should obtain the Product Disclosure Statement relating to the relevant financial product mentioned in this document (which contains full details of the terms and conditions of the financial product) and consider it before making any decision about whether to acquire the financial product.

For more information please refer to the State One Stockbroking Ltd Financial Services Guide (FSG) on our website: <u>www.stateone.com.au</u>

Disclosure

The directors and associated persons of State One Stockbroking Ltd may have an interest in the financial products discussed in this document and they may earn brokerage, commissions, fees and advantages, pecuniary or otherwise, in connection with the making of a recommendation or dealing by a client in such financial products.

This research at all times remains the property of State One Stockbroking Ltd and is not for public circulation or reproduction whether in whole or in part and is not to be disclosed to any person other than the intended recipient, without obtaining prior written consent.