

# **Spinnaker**

Sunday, 10 October 2021

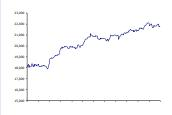
Need more information? Contact your State One advisor on 1300 651 898 or advice@stateone.com.au

Please see disclaimer at end of this document

Perth, Sydney ABN 95 092 989 083 | AFSL 247 100 Participant of ASX, Chi-X Australia, SSX & NSX

# 12-month XJO chart 7,000 6,000 6,000 6,000 6,000

## 12-month Dow Jones chart



### **State One Research Products**

Spinnaker	Free		
	Weekly		
Market	Free		
Opener	Daily		

### For more research visit:

www.stateone.com.au/research

### State One Stockbroking Ltd

Head Office Level 14, 172 St George's Terrace Perth WA 6000 Tel: +61 (8) 9288 3388 or 1300 651 898

Email: advice@stateone.com.au Web: <a href="mailto:www.stateone.com.au">www.stateone.com.au</a>

# Global Wrap - 10 October 2021

World Markets	10/10/2021	3/10/2021	Wkly Chg	Mthly Chg	Yearly Chg
ASX 200	7320	7186	1.9%	-1.3%	32.0%
S&P 500	4391	4357	0.8%	-2.0%	95.5%
FTSE 100	7096	7027	1.0%	1.1%	2.4%
DAX30	14050	13719	2.4%	3.6%	3.6%
Shanghai Composite	3592	3568	0.7%	-0.4%	11.7%
Nikkei 225	28049	28445	-1.4%	-7.5%	49.5%
Hang Seng	24838	24576	1.1%	-0.8%	8.6%
Currency					
AUD/USD	0.7309	0.7258	0.7%	1.9%	6.3%
Commodities					
Oil (\$/bbl)	79.4	75.7	4.8%	9.3%	48.8%
Gas (\$/gal)	5.6	5.6	-1.0%	1.1%	63.8%
Iron Ore (\$/t)	0.0	53.9	-100.0%	-100.0%	-100.0%
Copper (\$/t)	9246	9113	1.5%	-2.6%	58.4%
Lead (\$/t)	2255	2155	4.6%	0.9%	-3.3%
Zinc (\$/t)	3015	2999	0.5%	-1.2%	9.9%
Aluminium (\$/t)	2902	2865	1.3%	1.2%	67.6%
Nickel (\$/t)	18870	18125	4.1%	-4.9%	66.0%
Tin (\$/t)	36925	35600	3.7%	7.4%	72.6%
Gold (\$/oz)	1757	1758	-0.1%	-2.1%	49.9%
Silver (\$/oz)	22.7	22.5	0.7%	-4.6%	32.8%
Platinum (\$/oz)	1028	974	5.6%	10.5%	9.7%
Wheat (\$/t)	734.000	757.750	-3.1%	3.1%	79.8%

Source: Iress

# **Key points**

- 1. US dips following jobs report
- 2. Global energy crisis lifts ASX
- 3. What to watch this coming week

In the US the Dow was little changed on Friday, notching a winning week as optimism about a short-term debt ceiling deal outweighed the effects of a disappointing jobs report.

The **Dow Jones Industrial Average** dropped 8.69 points to 34,746.25. The **S&P 500** fell about 0.2% to 4,391.34. The technology-focused **Nasdaq Composite** fell 0.5% to 14,579.54.

**Energy stocks** plowed higher on Friday as **West Texas Intermediate crude futures**, the US oil benchmark, crossed \$80 per barrel on Friday for the first time since November 2014. WTl crude settled at \$79.35. **Exxon Mobil** rose 2.5%, **Chevron** advanced 2.2% and **ConocoPhillips** added nearly 4.8%.

This occurred as big power users struggle to meet demand global energy crunch. However even with worldwide demand growing as economic activity rebounds from pandemic lows, the Organization of the Petroleum Exporting Countries and allied producers (**OPEC+**) this week said they would remain on the path of only gradually bringing back production.



There was something for both bears and bulls in Friday's jobs report, which explains the gyrations in stocks following the release.

The headline number was a major disappointment as the economy added just 194,000 jobs in September, the Labor Department reported. That was well below the Dow Jones estimate of 500,000.

A bleaker labor picture could stall the Federal Reserve as it prepares to slow its \$120 billion-per-month bond-buying (stimulus) program.

On the other hand, the unemployment rate itself fell to a much lower point than economists had forecast. At 4.8% it's the same level seen in late 2016.

On Thursday Washington reached a deal to raise the debt ceiling to US\$480 million until early December, avoiding a historic default that experts say would have devastated the economy.

Chinese stocks rose on the first day of trade after a week-long holiday and following Thursday's rally on Wall Street.

Data on Friday also showed that the services activity in China returned to positive levels.

The Shanghai Composite was up 0.67% to close at 3,592.17, while the Shenzhen Component was higher by 0.74% to 14,414.16.

Hong Kong's **Hang Seng** index rose 0.27% in the final hour of trade.

China's CSI 300 real estate index was down more than 1% by the afternoon, reflecting Evergrande's debt woes and signs of stress in the broader property sector.

Japan's **Nikkei 225** rose 1.34% to close at 28,048.94.

In South Korea, the Kospi closed 0.11% down to 2,956.30. In its earnings estimates on Friday, Samsung said its operating profit for the guarter that ended in September was likely up 28% from a year ago to 15.8 trillion Korean won (US\$13.26 billion).

The stock initially rose following the release of its best earnings estimates in three years, but ended the day 0.14% lower.

Activity in **China's services sector** grew in September, data from a private survey showed on Friday. The Caixin/Markit services Purchasing Managers' Index (PMI) rose to 53.4 from 46.7 in August, recovering from the lowest level seen since the height of the pandemic last year, according to Reuters. The 50-point mark separates growth from contraction.

The pan-European Stoxx 600 ended down 0.2%, with autos gaining 1.2% while tech slid 1.3% to lead losses.

This happened after fluctuations over week, with the possibility of higher inflation sparking aversion for growth-oriented tech stocks.

Meanwhile Ireland relinquished its opposition to new global corporate tax rules on Thursday, agreeing to forego its 12.5% tax for large multinational corporations in a key development for efforts to install a worldwide minimum rate of "at least" 15%.

The S&P/ASX 200 Index rose 134.6 points, or 1.9%, to 7320.1 this week, the first time it has closed higher for the week in more than a month.

The global energy crisis provided a strong tailwind for the market this week, with customers willing to pay whatever they could to secure supply amid a shortage of oil, gas and coal, buoying commodity prices.

Woodside Petroleum firmed 6.7% to \$25.35, Santos advanced 6% to \$7.38, Origin Energy climbed 6.5% to \$5.07, Oil Search rose 5.4% to \$4.51, Beach Energy added 1.8% to \$1.45, AGL Energy gained 7.9% to \$6.25 and **Worley** closed the week 9.8% higher at \$10.67.

The major banks also provided support to the market. Commonwealth Bank rose 4.4% to \$104.45, NAB advanced 4.1% to \$28.38, Westpac firmed 2.2% to \$25.96 and ANZ climbed 1.9% to \$27.96.



**Collins Foods** shares climbed 10% to \$13.19 after it signed a corporate franchise agreement with **Yum! Brands** to operate the **KFC** business in the Netherlands, enabling it to develop as many as 130 new KFC restaurants over the next 10 years.

With the global energy crisis putting pressure on inflation expectations, **tech** and **healthcare** were among the worst performing sectors on the market this week.

**ResMed** dipped 3.7% to \$35.22, **Nanosonics** slid 6.3% to \$5.69, **Mesoblast** declined 5.8% to \$1.54, **PolyNovo** fell 5.1% to \$1.76, Clinuvel Pharmaceuticals lost 3.2% to \$40.72 and Ramsay Health Care closed the week 1.1% lower at \$67.61.

Xero slid 0.8% to \$139.28, WiseTech Global dipped 0.8% to \$52.59, and Altium fell 2.1% to \$34.01.

**EML Payments** shares tumbled 15.7% to \$3.16 after the Central Bank of Ireland said it wanted limits applied to EML's Prepaid Financial Services business. EML said the demand could materially impact its operations in Ireland.

**SeaLink Travel Group** shares dropped 14.6% to \$7.49. The group was unable to secure the Melbourne Metropolitan Bus franchise contract from the Victorian government, losing to a bid from Kinetic.

**This coming week** third-quarter earnings season kicks off in the US, while the American Consumer Price Index (CPI) reading will be released on Wednesday (local time), along with the Federal Reserve meeting minutes.

Evergrande's debt woes are expected to cause more stress in the broader property sector and iron ore market, while China's CPI will be released on Thursday.

In Australia, the peak housing industry (HIA) will release its new home sales data on Tuesday, along with the Westpac Consumer Confidence reading.

Australia's employment figures will be out on Thursday.

Sources: CNBC, Reuters, The Australian Financial Review, FXStreet, Iress



# Economic Calendar 11/10/2021 - 15/10/2021

Tuesday Oct	ober 12 202	21	Actual	Previous	Consensus	Forecast		
08:30 AM	M AU	NAB Business Confidence SEP		-5		-2	10-2	•
02:00 PM	<b>⊞</b> GB	Claimant Count Change SEP		-58.6K		-46K	II.	ŵ
05:00 PM	■ DE	ZEW Economic Sentiment Index OCT		26.5	24	22.6	li	*
10:00 PM	■ US	JOLTs Job Openings AUG		10.934M	10.925M	10.8M		4
Wednesday	October 13	2021	Actual	Previous	Consensus	Forecast		
11:00 AM	CN	Exports YoY SEP		25.6%	21.5%	21%		
11:00 AM	CN	Imports YoY SEP		33.1%	19.2%	21%		
02:00 PM	<b>⊞</b> GB	Balance of Trade AUG		£-3.1B		£-2.8B	10.1	ŵ
08:30 PM	■ US	Core Inflation Rate YoY SEP		4%	4%	4%	.alt	ŵ
08:30 PM	■ US	Inflation Rate YoY SEP		5.3%	5.3%	5.3%	.ill	Ŷ
Thursday Oc	tober 14 20	21	Actual	Previous	Consensus	Forecast		
02:00 AM	us us	FOMC Minutes						
07:30 AM	<b>≅</b> AU	Westpac Consumer Confidence Index OCT		106.2		108	dla	ŵ
07:30 AM	<b>₩</b> AU	Westpac Consumer Confidence Change OCT		2%		1.5%	da	Ŷ.
08:30 AM	<b>≅</b> AU	Unemployment Rate SEP		4.5%	4.8%	4.7%	In.	Ŷ.
09:30 AM	CN	Inflation Rate YoY SEP		0.8%	0.9%	0.8%	In.	Ŷ
Friday Octob	er 15 2021		Actual	Previous	Consensus	Forecast		
08:30 PM	■ US	Retail Sales MoM SEP		0.7%	-0.2%	-0.1%	400	
10:00 PM	■ US	Michigan Consumer Sentiment Prel OCT		72.8	73.8	75	In	ŵ

# Economic Calendar 18/10/2021 - 22/10/2021

Wednesday 0	October 20	2021	Actual	Previous	Consensus	Forecast		
07:50 AM	<ul><li>JP</li></ul>	Balance of Trade SEP		¥-635.4B		¥ -300B		•
09:30 AM	CN	Loan Prime Rate 1Y		3.85%				•
02:00 PM	<b>⊞</b> GB	Inflation Rate YoY SEP		3.2%		3.2%	and a	•
08:30 PM	CA	Inflation Rate YoY SEP		4.1%		4.1%	ad	•
Friday Octobe	er 22 2021		Actual	Previous	Consensus	Forecast		
07:01 AM	<b>⊞</b> GB	Gfk Consumer Confidence OCT		-13			177	
07:30 AM	<ul><li>JP</li></ul>	Inflation Rate YoY SEP		-0.4%			lin.	•
03:15 PM	<b>Ⅲ</b> FR	Markit Composite PMI Flash OCT		55.3			lin.	•
03:30 PM	■ DE	Markit Composite PMI Flash OCT		55.5			dia.	•
04:00 PM	■ EA	Markit Composite PMI Flash OCT		56.2			th.	•
04:30 PM	<b>⊞</b> GB	Markit/CIPS Composite PMI Flash OCT		54.9			li	•

 $Source: \underline{www.tradingeconomics.com}$ 

# All Ords Top 10 Week Ending 8 October 2021

10 Best	Performing Stocks Weekly (%)		10 Worst Performing Stocks Weekly (%)			
CKF	Collins Foods Ltd	10.0	EML	EML Payments Ltd	-15.7	
WOR	Worley Limited	9.8	SLK	Sealink Travel Grp	-14.6	
JHG	Janus Henderson	9.3	NAN	Nanosonics Limited	-6.3	
SUL	Super Ret Rep Ltd	8.8	FPH	Fisher & Paykel H.	-5.9	
RMS	Ramelius Resources	8.5	MSB	Mesoblast Limited	-5.8	
SLR	Silver Lake Resource	8.3	DMP	Domino Pizza Enterpr	-5.5	
QBE	QBE Insurance Group	8.1	SOL	Soul Pattinson (W.H)	-5.4	
AGL	AGL Energy Limited.	7.9	PNV	Polynovo Limited	-5.1	
BGA	Bega Cheese Ltd	7.4	KGN	Kogan.Com Ltd	-4.9	
NEC	Nine Entertainment	7.4	CNU	Chorus Limited	-4.8	

Source: IRESS

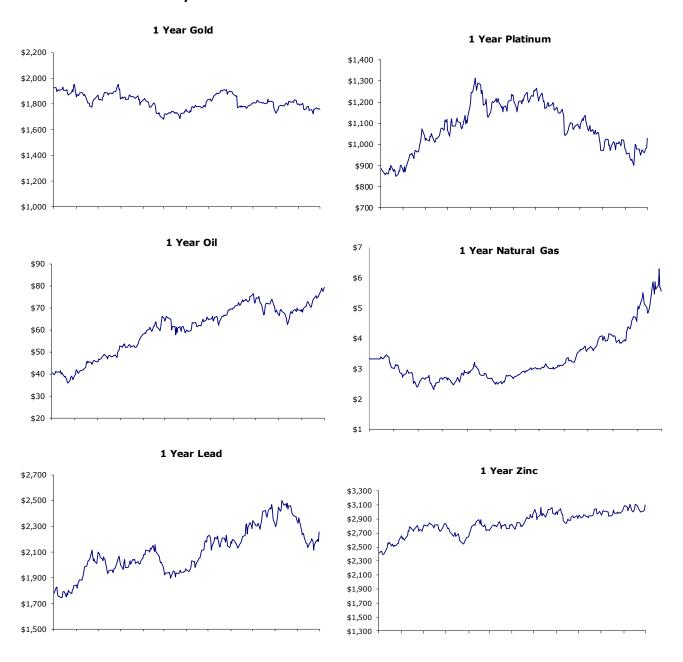
# S & P Indices Week Ending 8 October 2021

S&P Indices	10/10/2021	3/10/2021	Wkly Chg	Mthly Chg	Yearly Chg
S&P 200 Energy	8949	8554	4.6%	15.3%	0.6%
S&P 200 Materials	14909	14617	2.0%	-7.0%	50.6%
S&P 200 Industrials	6501	6478	0.4%	-0.6%	27.4%
S&P 200 Consumer Disc.	3472	3447	0.7%	-1.4%	65.8%
S&P 200 Consumer Staples	13665	13461	1.5%	1.6%	59.7%
S&P 200 Healthcare	44452	44494	-0.1%	-5.2%	130.6%
S&P 200 Financials	6790	6574	3.3%	1.4%	6.6%
S&P 200 Info Technology	2272	2254	0.8%	-2.2%	192.1%
S&P 200 Telecommunicatic	1547	1536	0.7%	0.0%	-11.9%
S&P 200 Utilities	6258	6081	2.9%	6.6%	-17.0%
S&P 200 Property Trusts	1590	1573	1.1%	-3.8%	18.6%
S&P 200 Financials ex PT	7574	7332	3.3%	1.4%	6.6%

Source: IRESS



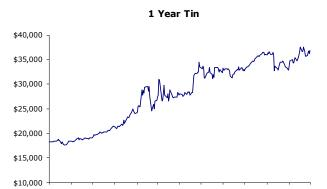
# **1 Year Commodity Price Charts**



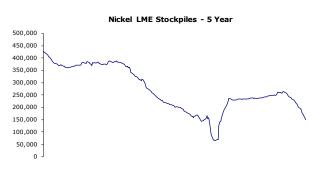


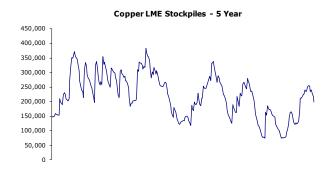


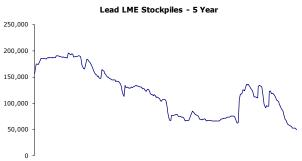




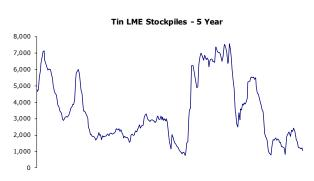
# **5 Year Metals Stockpiles**















Ric Heydon Equities & Derivatives Advisor Phone: +61 8 9288 3307 rheydon@stateone.com.au

Graeme Johnson
Equities & Derivatives Advisor
Phone: +61 8 9288 3316
<a href="mailto:qiohnson@stateone.com.au">qiohnson@stateone.com.au</a>

Mark Sullivan Institutional Dealer Phone: +61 2 9024 9134 msullivan@stateone.com.au

Yitz Barber Equities Advisor Phone: +61 2 9024 9124 ybarber@stateone.com.au Thomas Tan Equities Advisor Phone: +61 2 9024 9131 ttan@stateone.com.au

Tammie Wong Equities Advisor Phone: +61 2 9024 9133 twonq@stateone.com.au Morris Levitzke Equities Advisor Phone: +61 8 9288 3315 mlevitzke@stateone.com.au

David Zhang Equities Advisor Phone: +61 2 9024 9130 dzang@stateone.com.au

### **General Advice Warning**

The contents of this document have been prepared by State One Stockbroking Ltd (ABN 95 092 989 083, Australian Financial Services License ("AFSL") 247100) without taking account of your objectives, financial situation or needs. To the extent that any of the content constitutes advice, it is general advice. You should, before taking any action to acquire or deal in, or follow a recommendation (if any) in respect of any of the financial products or information mentioned in this document, consult your own investment advisor to consider whether that is appropriate having regard to your own objectives, financial situation and needs.

Whilst State One Stockbroking Ltd believe the data and content contained in this document is based on information which is believed to be reliable, its accuracy and completeness are not guaranteed and no warranty of accuracy or reliability is given or implied and no responsibility for any loss or damage arising in any way for any representation, act or omission is accepted by State One Stockbroking Ltd or any of their officers, agents or employees. Some material is copyright and published under licence from ASX Operations Pty Limited ACN 004 523 782 ("ASXO").

If applicable, you should obtain the Product Disclosure Statement relating to the relevant financial product mentioned in this document (which contains full details of the terms and conditions of the financial product) and consider it before making any decision about whether to acquire the financial product.

For more information please refer to the State One Stockbroking Ltd Financial Services Guide (FSG) on our website: <a href="https://www.stateone.com.au">www.stateone.com.au</a>

### Disclosure

The directors and associated persons of State One Stockbroking Ltd may have an interest in the financial products discussed in this document and they may earn brokerage, commissions, fees and advantages, pecuniary or otherwise, in connection with the making of a recommendation or dealing by a client in such financial products.

This research at all times remains the property of State One Stockbroking Ltd and is not for public circulation or reproduction whether in whole or in part and is not to be disclosed to any person other than the intended recipient, without obtaining prior written consent.